



GENEVO MAX

USER MANUAL



CONGRATULATIONS ON PURCHASING GENEVO MAX

MAIN FEATURES OF YOUR GENEVO MAX DETECTOR:

GENEVO MAX is the first member of new lineup of Genevo radar detectors.

It is designed primarily to protect the driver from unnecessary penalties for speeding due to reliable **detection of:**

- microwave radars (K, Ka).
- multaRadars CT and CD.
- DAHUA radars.
- GATSO RT3 and RT4 radars.
- red-light cameras.
- stationary speed cameras.
- section speed cameras (using GPS updatable database).

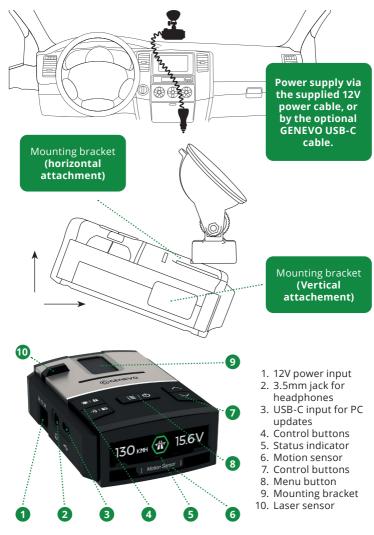
ALERT INTERPRETATION:

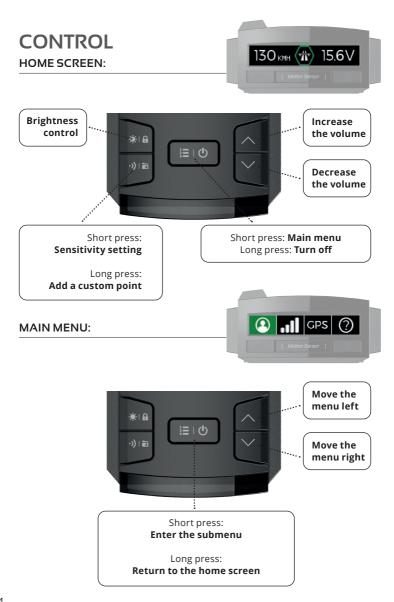
In the case of a radar alert, a **visual** warning appears on the display. A **voice** refers to the frequency band and the intensity of the intermittent tone (**beep**) expresses the strength of the received signal. The signal strength has nine levels for better distance expression. GPS points are reported verbally, such as "section speed cameras".

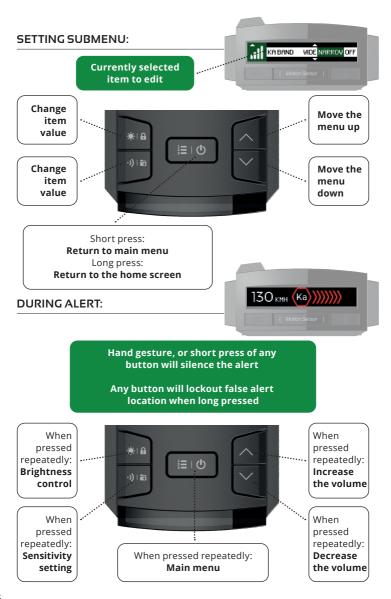
ADVANCED FEATURES:

- Motion sensor for contactless operation. Silence the alert without having to search for the right button.
- Ambient light sensor for automatic brightness adjustment. The display automatically adjusts the brightness according to the amount of light in the cabin.
- Noise sensor in the cabin. The detector automatically adjusts the alert volume according to the level of noise inside the vehicle.

Please note: The product may only be used for the purposes specified in this manual. Never use damaged equipment.







MAIN MENU ITEMS

USER INTERFACE SETTINGS:



DISPLAY: Setting the information displayed on the right side of the display: • TIME 24H - Displays time in 24h format. • VOLTAGE - Displays the battery voltage. • COMPASS - Displays driving direction. • TIME AM/PM - Displays time in 12h format. TIME: Setting local time zone. **USER BUTTON:** The user button on the supplied power cable can be set to the following functions: NONE - No function. POWER OFF - Turns the detector off. • BRIGHTNESS - Changes the brightness setting. • SENSITIVITY - Changes the sensitivity setting. • MARK - Creates an user area. • MUTE - Mutes an alert message. • LOCKOUT - Suppresses a false alert location. **STARTUP SOUND: ON/OFF** GPS STATUS SOUND: ON/OFF. Notification of GPS connection/disconnection status. **ALERTS:** Set the alert type. VOICE FIRST - The detector announces the detected band first, then beeps according to the alert intensity. • BEEP FIRST – The detector first starts beeping, then announces the detected band and then continues beeping. • BEEP ONLY - The detector only beeps with the relevant band tone but does not report the detected band type. AUTO MUTE: ON/OFF. Automatically reduces the volume of alert messages after 5 seconds. **K TONE:** 1-15 - Options for selecting different alert tone. **KATONE:** 1-15 - Options for selecting different alert tone. **MD TONE:** 1-15 - Options for selecting different alert tone. **MT TONE**: 1-15 - Options for selecting different alert tone. **G3 TONE:** 1-15 - Options for selecting different alert tone. **G4 TONE:** 1-15 - Options for selecting different alert tone. **PR TONE:** 1-15 - Options for selecting different alert tone. **PH TONE:** 1-15 - Options for selecting different alert tone. **RF TONE:** 1-15 - Options for selecting different alert tone. **DH TONE:** 1-15 - Options for selecting different alert tone.

LASER TONE: 1-15 - Options for selecting different alert tone.

This option allow you to choose different sound
for each band separately.
ON/OFF. Automatically adapts the selected vol-
ume to the noise in the vehicle cabin.
OFF/QUICK/SLOW/NORMAL
Selecting "ON" opens the motion
sensor sensitivity settings.
METRIC/IMPERIAL
CESKY/ENGLISH
ON/OFF. Alerts you on startup when the detector
database is out of date.
Returns to factory settings.
Deletes all saved user areas.
Deletes all false alert locations (lockouts)

ALERTS NOTIFICATION SETTINGS:



HIGHWAY CITY AUTO-CITY

	ON /OFF HIGHWAY - Maximum detector sensitivity. CITY - Reduced sensitivity. We recommend using the reduced sensitivity only in the case of frequent alerts on a certain band (e.g. when driving abroad with frequent false alerts on the K band). AUTO CITY - Automatically changes the maximum and reduced sensitivity depending on the speed.
CITY:	Sets the limit of reduced sensitivity. (E.g.: If you of ten encounter false alerts on the K band with signal strength 2 when driving through the city, then set K2, the detector will not warn of any signal lower than and equal to the set intensity, OFF will turn off this band
ACITY (AUTO CITY):	in reduced sensitivity). K: 0–9/OFF Ka: 0–9/OFF

ACITY (AUTO CITY) SPEED: MIN SPEED:	Automatically adjusts sensitivity to your speed. E.g. When set to 30 50, the detector will not notify you of any signal at speeds of less than 30 km/h, at speeds of 30-50 km/h, the detector will notify you according to the ACITY setting, and when driving at speeds over 50 km/h, the detector will automatically notify you with maximum sensitivity. When driving below the set speed, the detector will not warn of radars. OFF/10-130KM/H - Sets the minimum speed
	at which the detector starts to alert on radars. E.g. when set to 20KM/H, the detector will only start to warn when this speed is exceeded.
K BAND:	
K FILTER:	
KA BAND:	
	cific band setup and fewer false alerts.
	WIDE – enables detection of the whole Ka
	band.
	OFF – disables Ka band detection.
KA BAND 34.0:	ON/OFF
KA BAND 34.3:	ON/OFF
KA BAND 34.7:	ON/OFF
KA BAND 35.5:	
KA FILTER:	
MRCD:	
	NARROW/WIDE/OFF
MR FILTER:	
	out false alerts of cars that use a blind-spot
	assistant or adaptive cruise control. When the MR Filter function is active, detector
	sensitivity to MR CT/CD radars is slightly
	reduced.
GATSO RT3:	
GATSO RT4:	
REDFLEX(BETA):	ON/OFF
DAHUA:	
LASER:	ON/OFF

New firmware updates add detections of new types of radars, all supported radars, recommended settings and more information can be found at genevo.com/en/radars_en

GPS GPS DETECTION 250m • • •

ALERT DISTANCE:	250m / 350m / 450m (setting the distance of station- ary speed cameras, section speed cameras, danger- ous spots and your own GPS points). Red-light cams are set at 250m.
OVERSPEED:	-5 km/h TO +15 km/h (default 10 km/h) (setting of possible speeding without warning).
SPEEDCAM:	ON/OFF
AVERAGE SPEEDCAM:	ON/OFF
RED-LIGHT CAM:	ON/OFF
DANGEROUS SPOT:	ON/OFF
USER AREA:	ON/OFF
LOCKOUT THE FALSE	
ALERT LOCATION:	During an alert, by long pressing any button, suppress the false alert location.
ADD YOUR OWN GPS POINT:	Long press any button to add your own GPS point.

INFO:



This section contains information about the firmware version, database version, device serial number, contacts and more.

SPEEDMETER - LEGALIZATION FUNCTION:

This feature is used to legalize the device for use in countries where the radar detectors are prohibited. The detector stops alerting to radars and lasers. Only your current speed will appear on the display and all radar and laser detection settings will disappear from the menu. When entering the radar settings submenu, a notification of deactivated functions will appear.

To activate the Speedmeter, the detector must be turned ON, hold down the "Brightness control" and "Increase the volume" buttons simultaneously for 3 seconds. Option SPEEDMETER 1 will appear on the display, if you hold the buttons longer, you can select a second mode SPEEDMETER 2, with a classic display layout.

To deactivate the speedmeter function, it is necessary to update the detector in the usual way and all functions will be fully functional again, for help with updating continue to DATABASE UPDATE.

DATABASE UPDATE:

It is recommended to update the GPS database once a month. The detector can be updated in two ways:

1. Simply online for WIN and MacOS at: genevoupdate.com/en

2. By downloading the updater software for Windows OS at:

genevo.com/en/updates

On these websites, you will find help on how to update and also a newsletter form, so we will keep you informed about every newly released update.

OPERATING FREQUENCY:

GPS: GPS, GLONASS, Galileo and QZSS Ka narrow: 34.0 GHz, 34.3 GHz, 34.7 GHz, 35.5 GHz (±120 MHz) Ka wide: 33.4 GHz - 36.0 GHz K narrow: 24.125 GHz (±70 MHz) K wide: 24.125 GHz (±150 MHz) MultaRadar: CD/CT GATSO: RT3/RT4 3D radars: Phodar (PH), DAHUA Laser: 904 nm

TECHNICAL PARAMETERS:

Operation temperature:	-20 to +85 °C
Storage temperature:	-20 to +85 °C
Operation voltage:	11 – 24 V DC
Power consumption:	250 mA normal, 330 mA max (at 12 V)
Dimensions:	101 × 68 × 33 mm
Power Input:	Pmax= 3.96 W
Connector polarity:	Positive
Power supply fuse:	F2A/250V

SAFETY INSTRUCTIONS

We recommend that you install the product using the included bracket with suction cups on the windshield so that it does not obstruct your view. Alternatively, the product can be placed in another location provided it is securely fastened to prevent the device from moving by itself. The location must have good GPS signal reception. The device must be powered using the supplied 12V cable (to be plugged into a 12V plug in the vehicle) with a jack type connector to be connected to the appropriately marked plug on the device.

Restrictions on placing in service or applicable requirements for permission to use:

Country: AT, BG, CY, DE, DK, EE, ES, FI, FR, GR, IR, IT, LT, LU, LV, MT, NL, PL, PT, SE, SK

Requirements: Please check your legislation before use.

If you wish to discard electrical and electronic equipment, please contact your dealer or supplier for further information.

CE - DECLARATION OF CONFORMITY

The manufacturer, GENEVO s.r.o., hereby declares that GENEVO MAX equipment complies with the essential requirements and other relevant provisions of Directive 2014/53/EU. The full Declaration of Conformity can be downloaded here: **genevo.com/en/ce-max-en.pdf**

Radar frequency bands: Different radar bands are used to measure speed, most often Ka, K, or newer MultaRadars and GATSO Radars that have extremely low transmit power and are hard to detect. Different bands and frequencies are used in each country, it is therefore necessary to have the detector set up correctly for each country.

- Ka One of the most commonly used radar band for speed measuring.
- K The most widely used band at all, is comonnly used for automatic doors at petrol stations and shops, adaptive cruise control, etc. Devices operating in the K band cause false alerts, so their quality filtration is essential.
- X Minimally used band, mainly in some Eastern European countries.
- CD/CT MultaRadars Modern radars used in Austria, Iceland, Netherlands, Poland, Portugal, Slovakia, Spain.
- DAHUA Modulated 3D K band based radar with extremely low power output.
- GATSO radars Another modern radars, they can be stationary or mobile. They are used in Belgium, France, Finland, Great Britain, Lithuania, Netherlands, Slovenia. They are divided into RT2/RT3/RT4 - a higher number means a more modern version. The detection of these radars is possible only by the latest and most sensitive detector.

Narrow: Narrowed bands. Frequency of a specific part of aband is detected

in the narrowed band to increase sensitivity and eliminate false alerts. **Wide**: Broadband mode, on the other hand, searches for example the entire Ka band from 33.4 GHz to 36.0 GHz. Use this setting only if absolutely necessary, as it shortens the detection distance and increases the number of false alerts.

Filters and false alerts: For the correct functioning of the detector, it is essential to filter unwanted radar signals from sources other than police radars (eg adaptive cruise control of modern vehicles), so that the detector reports only police radars. The filter settings are further described on page 7 in the manual (ALERTS NOTIFICATION SETTINGS).

Laser measurement: Laser speed measurement is based on emitting an ultra narrow and short-time beam of electromagnetic light at the level of infrared radiation. The signal is transmitted for a very short time at a specific place (usually car's licence plate) and therefore, it is almost imposible to detect it in advance. The only effective protection against laser speed measurement is an additional active laser system.

GPS: The GPS antenna also detects measurements that do not emit any signals. These include section speed cameras, stationary speed cameras (induction loops) or "red-light cameras". We keep adding everything continuously to the GPS database of stationary threats - all you have to do is keep the detector updated.

2023-10-23

Manufacturer: GENEVO s.r.o., Radčina 497/22, Liboc, 161 00, Praha 6